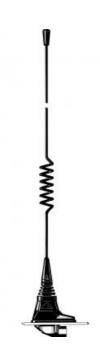


colinear 4 dB Mobile Antenna for the 900 MHz Band

DESCRIPTION

- > 4 dB mobile antenna with black-chromed, stainless steel whip.
- 3 models, type "I", "m" and "h", cover band segments suiting the most common 900 MHz CELLULAR networks such as EAMPS, ETACS, NMT-900 and EGSM.
- Stainless steel X-mount with M6-thread whip-fastening system.
- Simple mounting exclusively with access from the outside.
- Models available with X-mount (oblong), CX-mount (circular) and MM-mount (magnetic).
- > Choice between two connection principles:
 - X-mount, MM-mount: FME-connection (supplied without cable).
 - XP4-mount: Permanently attached 4 m low loss cable terminated with FMEconnector.



ORDERING

Туре	Product No.	Description	Frequency
MU 904-X/I	130001167	X-mount (oblong) with FME-system	824 - 894 MHz (EAMPS)
MU 904- X/m	130001172		872 - 950 MHz (ETACS)
MU 904- X/h	130001159		880 - 960 MHz (EGSM & NMT-900)
MU 904- CX/I	130001168	CX-mount (circular) with FME- system	824 - 894 MHz (EAMPS)
MU 904- CX/m	130001173		872 - 950 MHz (ETACS)
MU 904- CX/h	130001160		880 - 960 MHz (EGSM & NMT-900)
MU 904- XP4/I	130001170	XP4-mount (oblong) with 4 m cable + FME-connector	824 - 894 MHz (EAMPS)
MU 904- XP4/m	130001175		872 - 950 MHz (ETACS)
MU 904- XP4/h	130001161		880 - 960 MHz (EGSM & NMT-900)
MU 904- CXP4/I	130001171	CXP4-mount (circular) with 4 m cable + FME-connector	824 - 894 MHz (EAMPS)
MU 904- CXP4/m	130001176		872 - 950 MHz (ETACS)
MU 904- CXP4/h	130001162		880 - 960 MHz (EGSM & NMT-900)
MU 904- MM/l	130001154	MM-mount (magnetic) with FME- system	824 - 894 MHz (EAMPS)
MU 904- MM/m	130001155		872 - 950 MHz (ETACS)
MU 904- MM/h	130001153		880 - 960 MHz (EGSM & NMT-900)

SPECIFICATIONS

Electrical			
Model	MU 904-X/		
Frequency	900 MHz-band covered by three models		
Antenna Type	Collinear mobile antenna		
Polarisation	Vertical		
Impedance	50 Ω		
Maximum Input Power	60 W		
Gain (EIA RS-329-1)	4 dB		

Mechanical		
Materials	Whip: Stainless steel and brass, black-chromed Mount: Black-chromed brass Weather- and shockproof plastics Stainless steel	
Installation Torque	4 +/- 1 Nm	
Colour	Black	
Height	350 mm / 13.78 in.	
Weight	X-version: Approx. 70 g XP4-version: Approx. 210 g MM-version: Approx. 320 g	
Mounting	18 mm dia. hole	



ADDITIONAL DATA

INSTALLATION

This antenna should be mounted on the car roof to ensure best omnidirectional coverage

Mounting can take place exclusively with access from the outside when drilling an 18 mm dia. hole. Mounting can take place from the inside by drilling a 14 mm dia. hole. When mounting in a 14 mm dia. hole, remove the bottom plastic ring of the packing gasket with a sharp cutter.

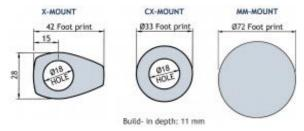
When cleaning the car in car-washing machines, remove the whip using a spanner, size 9 mm. After wash, refit the whip and tighten it lightly with the spanner.

As the X- and CX-mounts are internally equipped with a bendable section, the antenna can always be adjusted to an upright position independent of the tilt angle of the installation spot (up to 30° tilt).

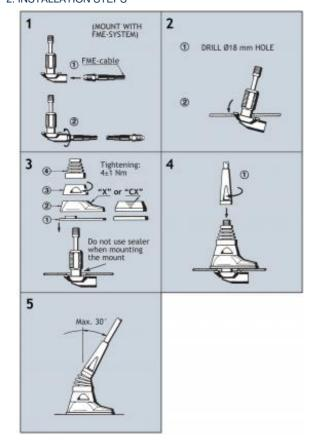
The MiniMag (abbreviated: MM) is a small, light-weight magnetic mount with a high attaching effect. A silicone layer applied to the contact surface protects the car roof and ensures maximum

Antennas with magnetic mount should be mounted at the centre of the vehicle roof to ensure best omnidirectional coverage.

1. INSTALLATION DIMENSIONS



2. INSTALLATION STEPS



Do not use sealer on rubber gasket or other places.

3. TUNING



The antenna is delivered factory-tuned and requires no further tuning.

PLEASE NOTE

For safety reasons

When using the MU 904-MM/..., car speed must not exceed 150 km/h.

If operating the MM-mount with other whips, whip length must never exceed 320 mm, and utilizing this maximum length, car speed must not exceed 115 km/h.