

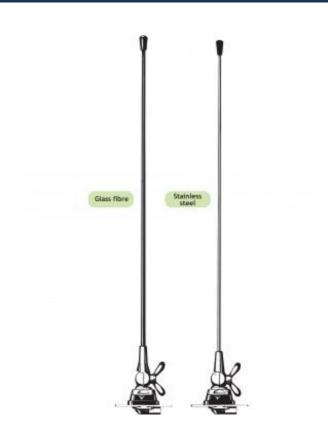
MH 1-Z

¼ λ Mobile Antenna for the 160 MHz Band

- Sturdy, general-purpose ¼ λ antenna in professional quality.
- Available with glass fiber or stainless steel whip.

DESCRIPTION

- Stainless steel Z-mount with ball-joint and wing screw whipfastening system.
- Available with bright or black-chromed metal parts (mount and whip):
 - MH 1-Z...: Bright version
 - MH 1-BZ...: Black version
- Simple mounting exclusively with access from the outside. Models with roof thickness from 2 mm to 7.5 mm mounting from the inside
- Choice between two connection principles: Z-mount:
 - FME-connection (supplied without cable).
 - > ZP4-mount: Permanently attached 4 m cable terminated with FME-connector.



ORDERING DESIGNATIONS

TYPE WHIP Stainless steel	PRODUCT NO.	TYPE WHIP Glass fiber	PRODUCT NO.	MOUNT VERSION
MH 1-ZR	130000720	MH 1-Z	130000714	Z-mount with FME-system BRIGHT
MH 1-BZR	130000725	MH 1-BZ	130000719	Z-mount with FME-system BLACK
MH 1-ZP4R	130000721	MH 1-ZP4	130000715	ZP4-mount with 4 m cable + FME-connector BRIGHT
MH 1-BZP4R	130000717	MH 1-BZP4	130000716	BZP4-mount with 4 m cable + FME-connector BLACK

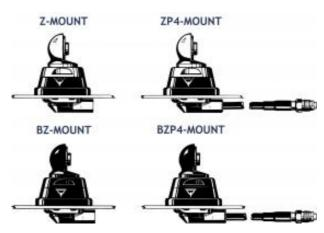


SPECIFICATIONS

ELECTRICAL		
MODEL	MH 1-Z	
ANTENNA TYPE	¼ λ mobile whip antenna	
FREQUENCY	Tunable by cutting within: 144175 MHz (Also applicable: 175225 MHz)	
IMPEDANCE	Nom. 50 Ω	
POLARIZATION	Vertical	
GAIN	0 dB (acc. to EIA RS-329-1)	
BANDWIDTH	≥ 15 MHz @ SWR ≤ 2.0	
SWR	≤ 1.3 @ f.res.	
MAX. POWER	150 W	

MECHANICAL	
MATERIALS	Whip: Conical glass fiber or stainless steel Chromed brass Mount: Chromed brass Weather- and shockproof plastics Stainless steel
RECOMMENDED INSTALLATION TORQUE	7.5 ± 1 Nm
COLOUR	Bright or black, see above
HEIGHT	Approx. 53 cm
WEIGHT	Z-version: Approx. 150 g ZP4-version: Approx. 300 g
MOUNTING	ø21 mm dia. hole (For roof thickness 2 mm up to 7.5 mm mounting hole should be ø22 mm dia.)
ROOF THICKNESS	Max. 2.0 mm (Models up to 7.5 mm on request)





INSTALLATION

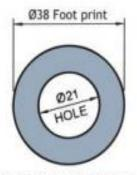
This antenna is provided with type Z-mount. The whip is fastened to the mount by means of our standard ball-joint and wing screw system. The adjustable ball-joint ensures that the whip can always be mounted in a vertical position independent of the angle of the installation spot.

The Z-mount is particularly well suited for mounting on car-roofs because of its ability to be installed exclusively with access from the outside. The Z-Mount for roof thickness from 2 mm to 7.5 mm must be mounted from the inside. However, the antenna can be installed anywhere on the car, as the BZ-mount is equally well suited for mounting on e.g. trunk or wing.



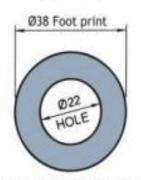
1. INSTALLATION DIMENSIONS

Z-MOUNT



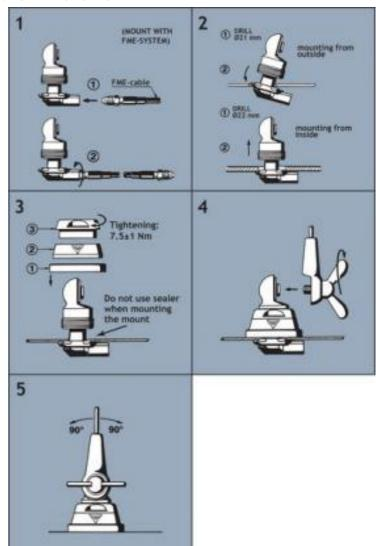
Build- in depth: 10.5 mm Mounting from the outside

Z-MOUNT



Build- in depth: 10.5 mm Mounting from the inside

2. INSTALLATION STEPS



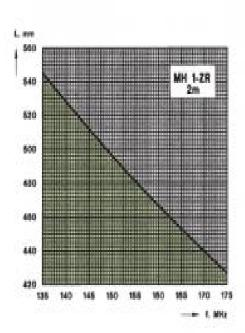
Do not use sealer on rubber gasket or other places.

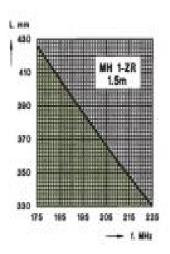
3. TUNING

The antenna should always be tuned using an SWR-meter. The cutting diagrams below serve as a guide for this procedure.



STAINLESS STEEL WHIP





GLASS FIBRE WHIP

